

US010206088B2

# (12) United States Patent

## Dabbs, III et al.

## (54) METHOD AND APPARATUS FOR EFFICIENT AND DETERMINISTIC GROUP ALERTING

- (71) Applicant: **GROUPCHATTER, LLC**, Plano, TX (US)
- (72) Inventors: James M. Dabbs, III, Atlanta, GA (US); Brian Claise, Cumming, GA (US)
- (73) Assignee: **GROUPCHATTER, LLC**, Plano, TX (US)
- (\*) Notice: Subject to any disclaimer, the term of this patent is extended or adjusted under 35 U.S.C. 154(b) by 0 days.

This patent is subject to a terminal disclaimer.

- (21) Appl. No.: 16/114,009
- (22) Filed: Aug. 27, 2018

## (65) **Prior Publication Data**

US 2018/0367976 A1 Dec. 20, 2018

#### **Related U.S. Application Data**

- (63) Continuation of application No. 15/638,706, filed on Jun. 30, 2017, now Pat. No. 10,070,298, which is a (Continued)
- (51) Int. Cl. *H04W* 68/02 (2009.01) *H04W* 4/90 (2018.01) (Continued)
- (52) U.S. Cl. CPC ...... H04W 4/90 (2018.02); H04L 12/185 (2013.01); H04L 12/189 (2013.01); H04W 4/06 (2013.01);

(Continued)

# (10) Patent No.: US 10,206,088 B2

## (45) **Date of Patent:** \*Feb. 12, 2019

(58) Field of Classification Search CPC ...... H04W 4/06; H04W 4/08; H04W 4/12; H04W 84/022; H04W 4/22

(Continued)

## (56) **References Cited**

## U.S. PATENT DOCUMENTS

4,891,637 A	1/1990	Siwiak et al.
5,124,697 A	6/1992	Moore
	(Con	tinued)

#### FOREIGN PATENT DOCUMENTS

EP	0388436 B1	11/1995
EP	0782356 B1	8/2002
	(Cont	inued)

#### OTHER PUBLICATIONS

"CCU4 Collector Configuration Guide", Itron (Sep. 2002), TDC-0375-000, 68 pgs.

(Continued)

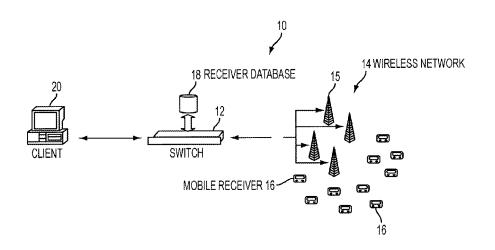
# Primary Examiner — Sam Bhattacharya

(74) Attorney, Agent, or Firm - Ascenda Law Group, PC

## (57) **ABSTRACT**

Systems and methods are provided for reliable, wireless group messaging or alerting in a system having a database, switch, wireless network, and a plurality of intelligent mobile receivers. A message is broadcast to and received by a selected group of the mobile receivers. The network replies to the sender with detailed information about the individual members in the group. Each of the mobile receivers in the group can acknowledge the group message back to the system such as when the message is received, when the message is read, and a response when sent. The system employs centralized management to provide the sender with response information of the mobile receivers.

## 3 Claims, 7 Drawing Sheets



## Related U.S. Application Data

continuation of application No. 15/455,616, filed on Mar. 10, 2017, now Pat. No. 9,699,637, which is a continuation of application No. 15/069,488, filed on Mar. 14, 2016, now Pat. No. 9,615,239, which is a continuation of application No. 14/690,990, filed on Apr. 20, 2015, now Pat. No. 9,294,888, which is a continuation of application No. 14/075,347, filed on Nov. 8, 2013, now Pat. No. 9,014,659, which is a continuation of application No. 13/476,641, filed on May 21, 2012, now Pat. No. 8,588,207, which is a continuation of application No. 13/154,138, filed on Jun. 6, 2011, now Pat. No. 8,199,740, which is a continuation of application No. 11/303,025, filed on Dec. 16, 2005, now Pat. No. 7,969,959.

- (60) Provisional application No. 60/636,094, filed on Dec. 16, 2004.
- (51) Int. Cl.

H04W 4/06	(2009.01
H04W 84/02	(2009.01
H04L 12/18	(2006.01
H04W 4/12	(2009.01
H04W 4/08	(2009.01
H04W 84/12	(2009.01

- (58) Field of Classification Search USPC ..... 455/404.1, 410; 370/310, 349, 390, 442, 370/445, 539.1

See application file for complete search history.

#### (56) **References Cited**

## U.S. PATENT DOCUMENTS

5,153,582	Α	10/1992	Davis
5,268,668	Α	12/1993	Berube
5,278,539	Α	1/1994	Lauterbach et al.
5,285,496	Α	2/1994	Frank et al.
5,475,863	Α	12/1995	Simpson et al.
5,519,718	Α	5/1996	Yokev et al.
5,638,369	Α	6/1997	Ayerst et al.
5,644,568	Α	7/1997	Ayerst et al.
5,649,289	Α	7/1997	Wang et al.
5,712,624	Α	1/1998	Ayerst et al.
5,737,691	Α	4/1998	Wang et al.
5,748,100	Α	5/1998	Gutman et al.
5,835,860	А	11/1998	Diachina
5,883,886	Α	3/1999	Eaton et al.
5,918,158	Α	6/1999	Laporta et al.
5,926,104	Α	7/1999	Robinson
5,978,364	Α	11/1999	Melnik
6,018,766	Α	1/2000	Samuel et al.
6,021,311	Α	2/2000	Gibson et al.
6,085,101	Α	7/2000	Jain et al.
6,091,961	Α	7/2000	Khalil
6,122,483	Α	9/2000	Lo et al.
6,122,485	Α	9/2000	Archer
6,122,671	Α	9/2000	Farrar, Jr. et al.
6,175,743	B1	1/2001	Alperovich et al.
6,192,234	B1	2/2001	Chavez, Jr.
6,233,430	B1	5/2001	Helferich
6,304,649	B1	10/2001	Lauzon et al.
6,346,890	B1	2/2002	Bellin
6,418,308	B1	7/2002	Heinonen et al.
6,442,250	B1	8/2002	Troen-Krasnow et al.
6,466,552	B1	10/2002	Haumont

6,480,885 B1	11/2002	Olivier
6,522,250 B1	2/2002	Ernst et al.
	3/2003	Cao et al.
-,		
6,529,735 B1	3/2003	De Brito
6,556,825 B1	4/2003	Mansfield
6,710,702 B1	3/2004	Averbuch et al.
6,714,636 B1	3/2004	Baiyor et al.
6,720,864 B1	4/2004	Wong et al.
6,804,332 B1	10/2004	Miner et al.
6,816,878 B1	11/2004	Zimmers et al.
6,882,837 B2	4/2005	Fernandez et al.
6,885,874 B2	4/2005	Grube et al.
6,928,294 B2	8/2005	Maggenti et al.
6,954,136 B2	10/2005	Sauer
6,970,535 B2	11/2005	Gregory et al.
7,034,678 B2	4/2006	Burkley et al.
7,080,385 B1	7/2006	Collison et al.
7,116,997 B2	10/2006	Byers et al.
7,133,414 B2	11/2006	Archacki, Jr.
7,209,736 B2	4/2007	Link, II et al.
	6/2007	
		Kennedy
7,231,206 B2	6/2007	Cudak et al.
7,251,495 B2	7/2007	Keyani et al.
7,319,879 B2	1/2008	Harris et al.
7,321,920 B2	1/2008	Washburn
7,336,200 B2	2/2008	Osterloh et al.
7,337,146 B2	2/2008	Heelan et al.
7,409,428 B1	8/2008	Brabec et al.
7,468,954 B2	12/2008	Sherman
7,640,293 B2	12/2009	Wilson et al.
7,646,741 B2	1/2010	Wang et al.
7,657,253 B2	2/2010	Lewis
7,664,233 B1	2/2010	Kirchmeier et al.
7,808,378 B2	10/2010	Hayden
7,969,959 B2	6/2011	Dabbs, III et al.
8,199,740 B2	6/2012	Dabbs, III et al.
8,301,137 B1	10/2012	Farley et al.
8,549,287 B2	10/2013	Sarkkinen et al.
8,565,801 B2	10/2013	Corson et al.
8,588,207 B2	11/2013	Dabbs, III et al.
9.014.659 B2	4/2015	Dabbs, III et al.
2001/0010490 A1	8/2001	Bellin
2002/0064283 A1	5/2002	Parenty
2002/0124069 A1	9/2002	Hatalkar
2002/0124009 A1 2002/0177428 A1	11/2002	Menard et al.
2002/01/7428 A1 2003/0153343 A1	8/2003	Crockett et al.
2004/0087300 A1	5/2004	Lewis
2004/0180654 A1	9/2004	Chen
2004/0248586 A1	12/2004	Patel et al.
2005/0157720 A1	7/2005	Chandhok et al.
2005/0198183 A1	9/2005	Zillacus et al.
2006/0010218 A1	1/2006	Turcotte, II
2006/0105740 A1	5/2006	Puranik
2006/0178128 A1	8/2006	Eaton et al.
2006/0273893 A1	12/2006	Warner
2010/0146057 A1	6/2010	Abu-Hakima et al.

### FOREIGN PATENT DOCUMENTS

EP	1478134 A1	11/2004
WO	WO 2000/079826 A1	12/2000
WO	WO 2001/011507 A1	2/2001
WO	WO 2001/072078 A1	9/2001
WO	WO 2003/067908 A1	8/2003

## OTHER PUBLICATIONS

"CCU4 Collector Field Installation and Service Guide", Itron (Aug. 2002), TDC-0359-000, 64 pgs.

"CENTRON OOK CellNet Personality Module, Electricala Test Specification", SchlumbergerSema (May 20, 2002), 58 pgs.

"Emergency Managers and First Responders Attention, TGA Technologies, Inc. (Dec. 5, 2003), SparkGap RD1000 Announcement", retrieved from WayBackMachine: https://web.archive.org/Web/ 20031205014822/http://www.tga.com/prod04a.htm, 2 pgs.

"ERT Module Model 40E Retrofit Kit Installation Instructions for General Electric Type I-70-S/2 120- and 240-Volt Class 100, 200 and 320 Electric Meters", Itron (Oct. 1994), 25 pgs.

#### (56) **References Cited**

### OTHER PUBLICATIONS

"ERT Module Model 40G Installation Instructions for American Meter Co. Model AL-175 through AL-425 Gas Meters", Itron (May 1994), Itron Part No. 248-2517-830, 40 pgs.

"ERT Module Model 40W Installation Instructions for Hersey Model 400 and 500 Water Meters" Itron (Apr. 1995), Itron Part No. 248-2517-962,-963), 45 pgs.

"ERT Module Technology Guide", Itron (Sep. 1996), 72 pgs.

"Fixed Network 2.0 Database Schema Reference", Itron (Oct. 2002), TDC-0345-001, 174 pgs.

"Fixed Network 2.0 System Reference Guide", Itron (Oct. 2002), TDC-0344-001, 202 pgs.

"Fixed Network 2.0 User's Guide", Itron (Oct. 2002), TDC-0343-001, 170 pgs.

"Hypertext Transfer Protocol—HTTP/1.1", The Internet Society (Jun. 1999), RFC 2616, 352 pgs.

M 1520, Product Brochure, Critical Response Systems<sup>™</sup>, Copyright 2005, 2 pages, www.critresp.com.

M 1501, Product Brochure, Critical Response Systems<sup>™</sup>, Copyright 2005, 3 pages, www.critresp.com.

"Mobile Data and Paging for First Responders", Sparkgap<sup>™</sup>. Copyright 2004, 2 pages, www.tga.com.

"Motorola Product Family 255", Motorola (1995), Service Manual, part No. 688124B80, 205 pgs.

"MV-90 User Guide", Utility Translation Systems, Inc. (1998), 279 pgs.

"National Notification Network", NNN (Sep. 2003), retrieved from WayBackMachine: https://web.archive.org/web/20030719140710/ http://3nonline.com/flowchart.htm, 1 pg.

"Nucleaus Paging Station: Installation and Operation", Motorola (Dec. 1997), Series: Wireless Messaging System, System Version 1.06, 428 pgs.

"Nucleus Paging Station Installation and Operation", Motorola(Dec. 1997), part No. 6881002F05-O, 428 pgs.

"Reflex Rules! The Role of Pervasive Low-Cost Networks and Devices in the Future of Mobile Data Messaging", Sag Harbor Group (2001), White Paper, 126 pgs.

"RF-Audience! Receiver", Motorola (Dec. 1997), Wireless Messaging System, Product Description, 18 pgs.

"SkyTel International Service Instructions", Skytel (2000), 14 pgs. "SparkGap RD 1000", TGA Technologies, Inc. (Jul. 30, 2003), Specifications, 2 pgs.

"Sparkgap", TGA Technologies, Inc. (Feb. 12, 2003), SparkGap product page, retrieved from WayBackMachine: https://web.archive.org/Web/20030212121247/http://www.tga.com/prod04.htm, 2 pgs.

"The unmatched value of SkyTel means a host of features to meet all of your messaging needs", SkyTel (2000), 1 pg.

"Transmission Control Protocol", Information Sciences Institute (Sep. 1981), RFC 793, 93 pgs.

"WMG—Administrator! Messaging Switch, UCC Port", Motorola (Jan. 1999), Administration, part No. 6880492G23-C, 76 pgs.

"WMG—Administrator! Messaging Switch", Motorola (Apr. 1998), Software Installation, part No. 6880493G51-A, 172 pgs.

"WMG—Administrator! Messaging Switch", Motorola (Jan. 1999), Administration, part No. 6880492G21-D, 262 pgs.

You Sound the Alarm . . . But Who's Responding? TGA Technologies, Inc. (Mar. 19, 2004), SparkGap Advertisement, 1 pg.

Angus, Allen, "PCS Messeging—Why ReFLEX is Better", ReFLEX Forum (Sep. 8, 2001), 61 pgs.

Birman; e tal., "Biomodal Multicast", ACM Transactions on Computer Systems (May 1999), 17(2):41-88.

Cordeiro; et al., "Multicast over Wireless Mobile Ad Hoc Networks: Present and Future Directions", IEEE Network (Jan./Feb. 2003), 8 pgs.

Gould, Alan, "Wireless Homeland Security", Westlake Software, Inc. (2003), 48 pgs.

Guardino, Douglas John, "Design of Sensor and Wireless Data Acquisition System for Field Testing of Hull Models", College of Engineering at Florida Institute of Technology (Jul. 2004), Thesis, 130 pgs. Information technology—Telecommunications and informationexchange between systems—Private Integrated Services Network—Specification, functional model andinformation flows—Short message service, ISO/IEC (Jul. 1, 2002), 46 pgs.

Kapsales, "Wireless Messaging for Homeland Securty Using Narrowband PCS for Improved Communication During Emergencies", Journal of Homeland Security (Mar. 2004), 9 pgs.

Quah; et al., "Push Selling—Multicast Messages to Wireless Devices Based on Publish/Subscribe Model", Electronic Commerce Research and Applications (Autumn-Winter 2002), 1(3-4):235-246.

Varshney, Upkar, "Multicast Over Wireless Networks", Communications of the ACM (Dec. 2002), 45(12):31-37.

Wingfield, "PageMart pushes application paging with developer's kit", InfoWorld (Jul. 10, 1995), 17(28):43.

"Defendants' Invalidity Contentions", In the United States District Court for the Northern District of Georgia Atlanta Division, Sep. 2, 2016, *Groupchatter, LLC* v. *General Electric Company*, Case No. 1:16-cv-00486 WSD, 77 pgs.

Exhibit A1, U.S. Pat. No. 7,409,428 to Brabec et al., Defendents Invalidity Contentions filed Sep. 2, 2016, Case No. 1:16-cv-00486, 72 pgs.

Exhibit A2, U.S. Pat. No. 5,918,158 to LaPorta et al., Defendents Invalidity Contentions filed Sep. 2, 2016, Case No. 1:16-cv-00486, 61 pgs.

Exhibit A3, U.S. Pat. No. 5,748,100 to Gutman et al., Defendents Invalidity Contentions filed Sep. 2, 2016, Case No. 1:16-cv-00486, 116 pgs.

Exhibit A4, Westlake Software, Inc.'s, "Wireless Homeland Security— And its Impact on First Responders Within the United States", Defendents Invalidity Contentions filed Sep. 2, 2016, Case No. 1:16-cv-00486, 131 pgs.

Exhibit A5, U.S. Pat. No. 6,018,766 (Samuel), Defendents Invalidity Contentions filed Sep. 2, 2016, Case No. 1:16-cv-00486, 66 pgs. Exhibit A6, U.S. Pat. No. 6,466,552 B1 (Haumont), Defendents Invalidity Contentions filed Sep. 2, 2016, Case No. 1:16-cv-00486, 71 pgs.

Exhibit A7, Wireless Messaging for Homeland Security—Using Narrowband PCS for Improved Communication During Emergencies, by Peter Kapsales, Defendents Invalidity Contentions filed Sep. 2, 2016, Case No. 1:16-cv-00486, 120 pgs.

Exhibit A8, The TGA Technologies RD1000, Defendents Invalidity Contentions filed Sep. 2, 2016, Case No. 1:16-cv-00486, 12 pgs. Exhibit A9, nVanta/FN20/MV-90, Defendents Invalidity Contentions filed Sep. 2, 2016, Case No. 1:16-cv-00486, 79 pgs.

Exhibit A10, U.S. Pat. No. 6,954,136 to Sauer, Defendents Invalidity Contentions filed Sep. 2, 2016, Case No. 1:16-cv-00486, 66 pgs.

Exhibit A11, The "National Notification Network" system, Defendents Invalidity Contentions filed Sep. 2, 2016, Case No. 1:16-cv-00486, 110 pgs.

Exhibit B1, U.S. Pat. No. 7,409,428 to Brabec et al., Defendents Invalidity Contentions filed Sep. 2, 2016, Case No. 1:16-cv-00486, 48 pgs.

Exhibit B2, U.S. Pat. No. 5,918,158 to LaPorta et al., Defendents Invalidity Contentions filed Sep. 2, 2016, Case No. 1:16-cv-00486, 61 pgs.

Exhibit B3, U.S. Pat. No. 5,748,100 to Gutman et al., Defendents Invalidity Contentions filed Sep. 2, 2016, Case No. 1:16-cv-00486, 104 pgs.

Exhibit B4, Westlake Software, Inc.'s, "Wireless Homeland Security— And its Impact on First Responders Within the United States", Defendents Invalidity Contentions filed Sep. 2, 2016, Case No. 1:16-cv-00486, 149 pgs.

Exhibit B5, U.S. Pat. No. 6,018,766 (Samuel), Defendents Invalidity Contentions filed Sep. 2, 2016, Case No. 1:16-cv-00486, 97 pgs. Exhibit B6, U.S. Pat. No. 6,466,552 B1 (Haumont), Defendents Invalidity Contentions filed Sep. 2, 2016, Case No. 1:16-cv-00486, 35 pgs.

Exhibit B7, Wireless Messaging for Homeland Security—Using Narrowband PCS for Improved Communication During Emergencies, by Peter Kapsales, Defendents Invalidity Contentions filed Sep. 2, 2016, Case No. 1:16-cv-00486, 82 pgs.

#### (56) **References Cited**

## OTHER PUBLICATIONS

Exhibit B8, The TGA Technologies RD1000, Defendents Invalidity Contentions filed Sep. 2, 2016, Case No. 1:16-cv-00486, 8 pgs. Exhibit B9, nVanta/FN20/MV-90, Defendents Invalidity Contentions filed Sep. 2, 2016, Case No. 1:16-cv-00486, 8 pgs.

Exhibit B10, U.S. Pat. No. 6,954,136 to Sauer, Defendents Invalidity Contentions filed Sep. 2, 2016, Case No. 1:16-cv-00486, 52 pgs.

Exhibit B11, The "National Notification Network" system, Defendents Invalidity Contentions filed Sep. 2, 2016, Case No. 1:16-cv-00486, 69 pgs.

Exhibit C1, U.S. Pat. No. 7,409,428 to Brabec et al., Defendents Invalidity Contentions filed Sep. 2, 2016, Case No. 1:16-cv-00486, 49 pgs.

Exhibit C2, U.S. Pat. No. 5,918,158 to LaPorta et al., Defendents Invalidity Contentions filed Sep. 2, 2016, Case No. 1:16-cv-00486, 60 pgs.

Exhibit C3, U.S. Pat. No. 5,748,100 to Gutman et al., Defendents Invalidity Contentions filed Sep. 2, 2016, Case No. 1:16-cv-00486, 93 pgs.

Exhibit C4, Westlake Software, Inc.'s, "Wireless Homeland Security— And its Impact on First Responders Within the United States", Defendents Invalidity Contentions filed Sep. 2, 2016, Case No. 1:16-cv-00486, 99 pgs.

Exhibit C5, U.S. Pat. No. 6,018,766 (Samuel), Defendents Invalidity Contentions filed Sep. 2, 2016, Case No. 1:16-cv-00486, 94 pgs. Exhibit C6, U.S. Pat. No. 6,466,552 B1 (Haumont), Defendents Invalidity Contentions filed Sep. 2, 2016, Case No. 1:16-cv-00486, 40 pgs.

Exhibit C7, Wireless Messaging for Homeland Security—Using Narrowband PCS for Improved Communication During Emergencies, by Peter Kapsales, Defendents Invalidity Contentions filed Sep. 2, 2016, Case No. 1:16-cv-00486, 92 pgs.

Exhibit C8, The TGA Technologies RD1000, Defendents Invalidity Contentions filed Sep. 2, 2016, Case No. 1:16-cv-00486, 8 pgs.

Exhibit C9, nVanta/FN20/MV-90, Defendents Invalidity Contentions filed Sep. 2, 2016, Case No. 1:16-cv-00486, 10 pgs.

Exhibit C10, U.S. Pat. No. 6,954,136 to Sauer, Defendents Invalidity Contentions filed Sep. 2, 2016, Case No. 1:16-cv-00486, 40 pgs.

Exhibit C11, The "National Notification Network" system, Defendents Invalidity Contentions filed Sep. 2, 2016, Case No. 1:16-cv-00486, 58 pgs.

Exhibit D1, U.S. Pat. No. 7,409,428 to Brabec et al., Defendents Invalidity Contentions filed Sep. 2, 2016, Case No. 1:16-cv-00486, 45 pgs.

Exhibit D2, U.S. Pat. No. 5,918,158 to LaPorta et al., Defendents Invalidity Contentions filed Sep. 2, 2016, Case No. 1:16-cv-00486, 44 pgs.

Exhibit D3, U.S. Pat. No. 5,748,100 to Gutman et al., Defendents Invalidity Contentions filed Sep. 2, 2016, Case No. 1:16-cv-00486, 71 pgs.

Exhibit D4, Westlake Software, Inc.'s, "Wireless Homeland Security— And its Impact on First Responders Within the United States", Defendents Invalidity Contentions filed Sep. 2, 2016, Case No. 1:16-cv-00486, 69 pgs.

Exhibit D5, U.S. Pat. No. 6,018,766 (Samuel), Defendents Invalidity Contentions filed Sep. 2, 2016, Case No. 1:16-cv-00486, 60 pgs. Exhibit D6, U.S. Pat. No. 6,466,552 B1 (Haumont), Defendents Invalidity Contentions filed Sep. 2, 2016, Case No. 1:16-cv-00486, 28 pgs.

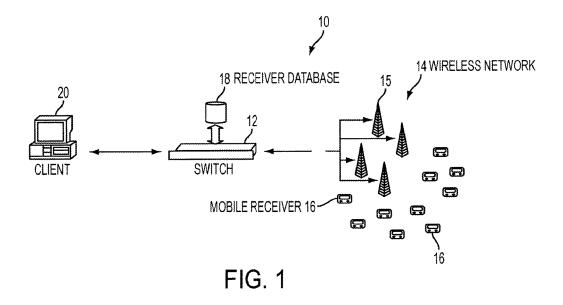
Exhibit D7, Wireless Messaging for Homeland Security—Using Narrowband PCS for Improved Communication During Emergencies, by Peter Kapsales, Defendents Invalidity Contentions filed Sep. 2, 2016, Case No. 1:16-cv-00486, 60 pgs.

Exhibit D8, The TGA Technologies RD1000, Defendents Invalidity Contentions filed Sep. 2, 2016, Case No. 1:16-cv-00486, 6 pgs.

Exhibit D9, nVanta/FN20/MV-90, Defendents Invalidity Contentions filed Sep. 2, 2016, Case No. 1:16-cv-00486, 6 pgs.

Exhibit D10, U.S. Pat. No. 6,954,136 to Sauer, Defendents Invalidity Contentions filed Sep. 2, 2016, Case No. 1:16-cv-00486, 32 pgs.

Exhibit D11, The "National Notification Network" system, Defendents Invalidity Contentions filed Sep. 2, 2016, Case No. 1:16-cv-00486, 59 pgs.



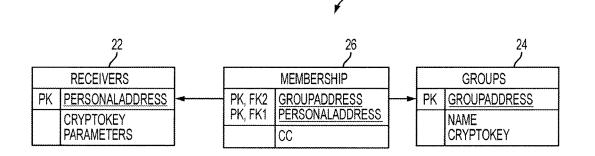


FIG. 2

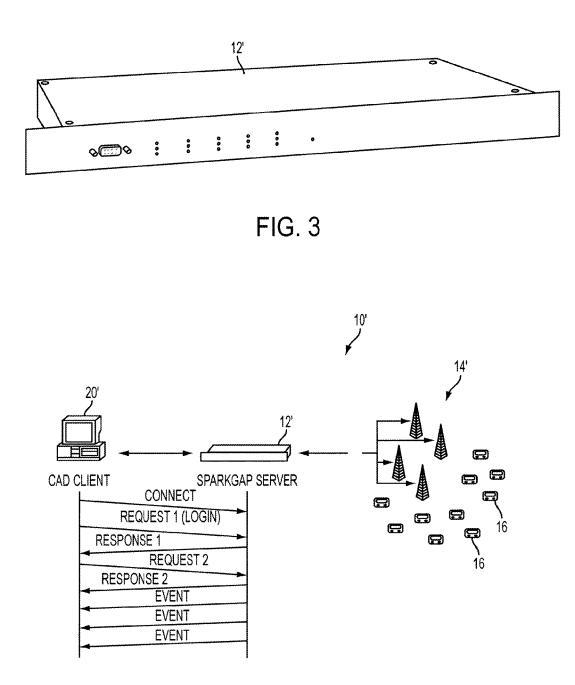
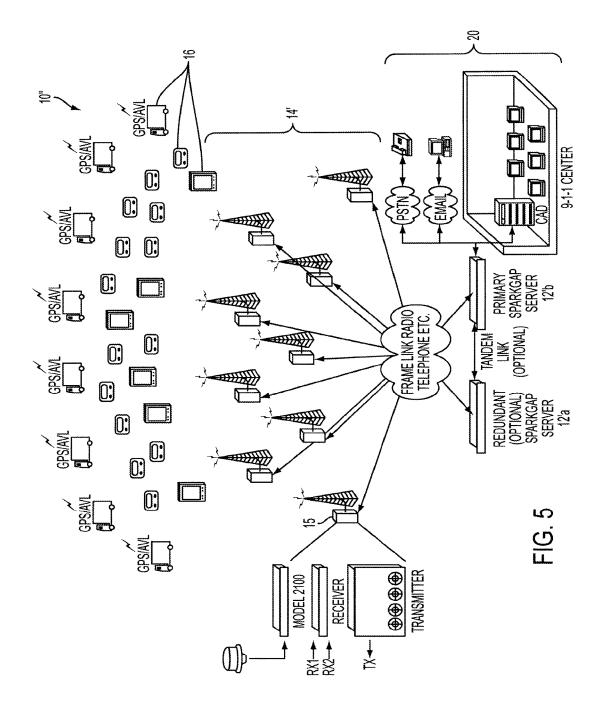
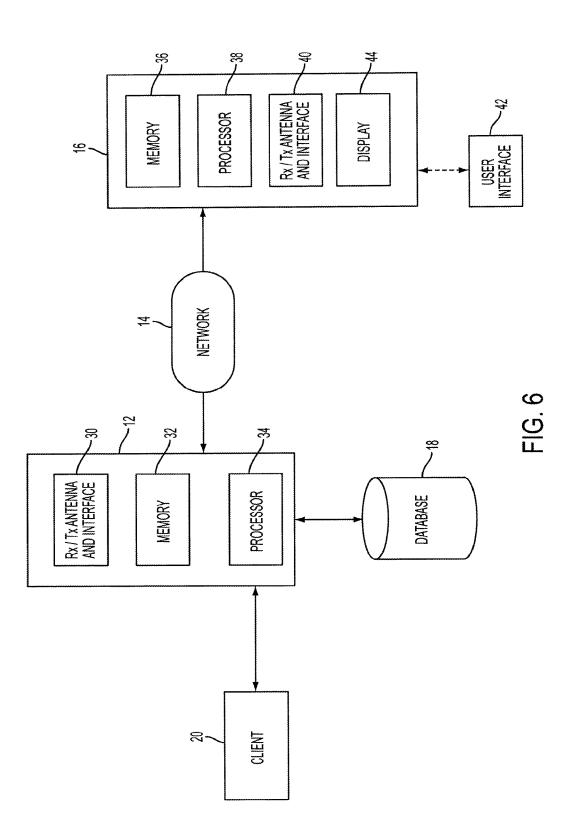
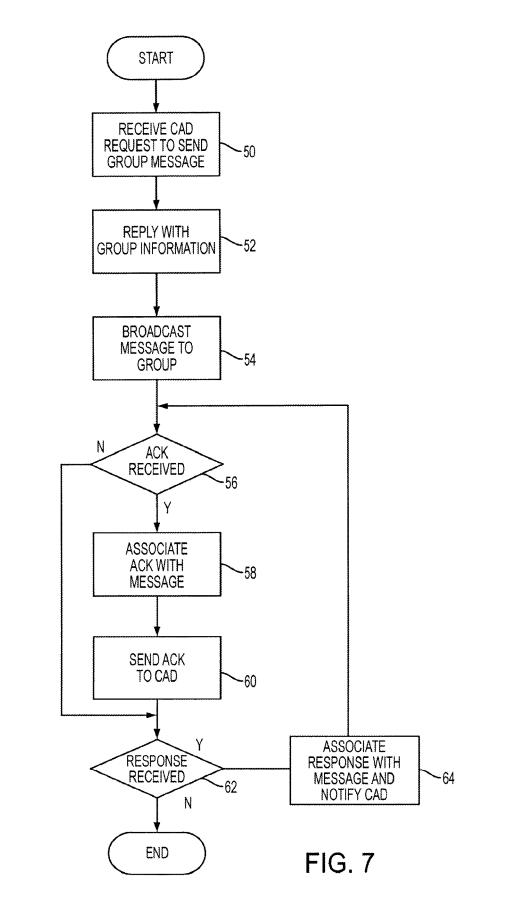


FIG. 4







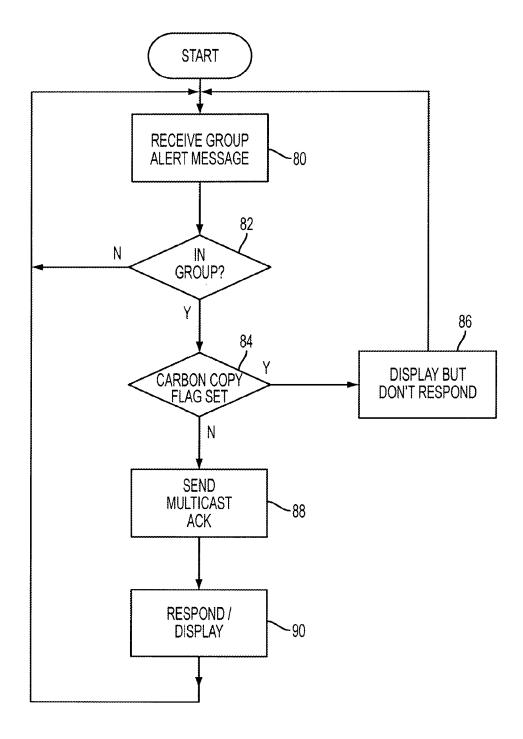
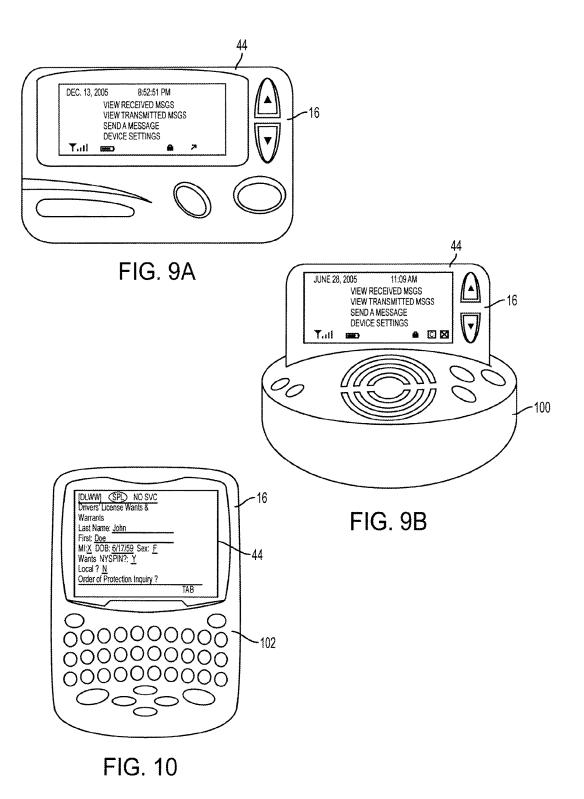


FIG. 8



## METHOD AND APPARATUS FOR EFFICIENT AND DETERMINISTIC GROUP ALERTING

## RELATED APPLICATIONS

This patent application is a continuation of U.S. patent application Ser. No. 15/638,706, filed Jun. 30, 2017, which is a continuation of U.S. patent application Ser. No. 15/455, 616, filed Mar. 10, 2017, now U.S. Pat. No. 9,699,637, 10 which is a continuation of U.S. patent application Ser. No. 15/069,488, filed Mar. 14, 2016, now U.S. Pat. No. 9,615, 239, which is a continuation of U.S. patent application Ser. No. 14/690,990, filed Apr. 20, 2015, now U.S. Pat. No. 9,294,888, which is a continuation of U.S. patent application 15 Ser. No. 14/075,347, filed Nov. 8, 2013, now U.S. Pat. No. 9,014,659, which is a continuation of U.S. patent application Ser. No. 13/476,641, filed May 21, 2012, now U.S. Pat. No. 8,588,207, which is a continuation of U.S. patent application Ser. No. 13/154,138, filed Jun. 6, 2011, now U.S. Pat. No. 20 8,199,740, which is a continuation of U.S. patent application Ser. No. 11/303,025, filed Dec. 16, 2005, now U.S. Pat. No. 7,969,959, which claims the priority benefit of U.S. provisional application Ser. No. 60/636,094, filed Dec. 16, 2004, the entire disclosures of each of which are incorporated 25 herein by reference.

## BACKGROUND OF THE INVENTION

The ability to alert and mobilize first responders is central 30 to the readiness of any public safety agency. In the aftermath of recent major public safety events, including natural and man-made disasters, the public safety community has thoroughly examined all aspects of wireless interoperable voice communications. However, first responder alerting has 35 remained largely unexamined for over a decade, and in communities relying on volunteer first responders, the critical importance of first responder alerting rivals that of interoperable voice communications.

Shortcomings with current alerting technologies are well 40 documented in the public record. One analysis of communication failure during periods of profound crisis, the Arlington County After-Action Report on the Response to the September 11 Terrorist attack on the Pentagon available from Arlington County, Va., notes failures in all forms of 45 communications, from initial alerting to tactical voice communication. As stated in this report, during the events of Sep. 11, 2001, radio channels became oversaturated, and interoperability problems among jurisdictions and agencies persisted throughout the entire response process. Otherwise 50 compatible portable radios were preprogrammed in a manner that precluded interoperability. Cellular telephone systems and even the public switched telephone network (PSTN) became congested and unusable.

This report cited traditional, 1-way paging systems as the 55 most reliable method of alerting and notification. However, the lack of a paging response channel left responders relying on other, less reliable forms of communication to escalate, reply to, or even confirm receipt of their instructions. These problems with cellular telephone networks and the PSTN 60 limited the overall effectiveness of 1-way paging as an alerting system. This created serious operational challenges during the Sep. 11, 2001 series of events, and they will create similar problems in any such future events.

Even during day-to-day public safety activity, these alert- 65 ing system limitations are problematic. In most cases, when volunteer groups are alerted by pager, incident commanders

do not know who will actually respond until personnel begin to arrive on scene. This delay postpones decisions regarding escalation and mutual aid, letting critical time slip by before commanders can identify and correct problems with the response. This time period can define the success or failure of the response process, presenting a critical need for simple, inexpensive, pager-type devices that can reply to group messages.

However, public safety agencies still rely on 25-year old, 1-way paging technology as their core alerting solution. Many newer technologies are available, but for alerting, for a variety of reasons, these technologies do not provide a meaningful improvement over 1-way paging. Existing mobile data systems are too expensive and too bulky for continual personal use. Digital and analog 2-way voice systems are similarly impractical for widespread, continuous deployment to volunteer forces. Several contemporary PCS technologies have integrated voice, data, and paging, but their complete dependence on commercial networks runs counter to commonly accepted reliability standards (e.g., NFPA-1221). Private broadband solutions (such as IEEE 802.11 and 802.16) provide high-capacity data capabilities, but they lack the coverage, portability, and resilience required for wide-area alerting of large volunteer forces. Contemporary 2-way paging systems perhaps come closest to meeting the alerting needs of public safety agencies. Like 1-way systems, these pagers are small, inexpensive devices that operate for long periods on battery power. However, these systems have no ability to acknowledge group messages.

More importantly, beyond the limitations described above, none of these systems provide a network interface sufficient to support acknowledged group messaging. Requiring that the message originator individually alert each recipient adds considerable setup delay when alerting large groups. This delay is eliminated when using network-supported call group or common address messages, but the message originator must have prior knowledge of group membership. If a message originator does not know the membership of the paged group, there is no context to know whether enough manpower is responding, or whether key individuals have been mobilized. Manually maintaining accurate group membership rosters between networks and message originators would be impractical since this is time consuming, difficult, and prone to errors. For a communications system to provide usable, acknowledged group alerting capabilities to public safety agencies, the network interface must provide group membership details when the group message is sent. Even if the mobile devices were capable of acknowledging group messages, current systems do not provide message originators this membership information regarding the alerted group. Simply guaranteeing that a message will be eventually delivered to all recipients is insufficient for public safety alerting applications. The message originator (dispatcher, incident commander, etc.) needs immediate feedback as to who has been alerted and how they have replied, as well as information concerning those who cannot be reached.

A need therefore exists for a 2-way paging system that could be improved with group message acknowledgement and a suitable system interface. Such a system would address the current shortcomings of public safety alerting systems, and could also provide other benefits. For instance, it could act as an improved personnel accountability system (PAS) for on-scene communications. Incident commanders could instantly notify responders of imminent threats, such as impending chemical release or structure failure, and verify receipt by all personnel. Responses could be expanded to include location information and health or equipment status information. Such systems, made practical because of the high performance and low cost of 2-way pagers, would both obviate traditional problems with <sup>5</sup> interoperable on-scene communications and enable central oversight of critical real-time safety data.

While public safety's need for a system capable of acknowledged group alerting system is clear and well documented in the public record, no such system yet exists but for 10 the present invention described herein.

## SUMMARY OF THE INVENTION

The above-described deficiencies in the prior art are 15 overcome and a number of advantages are realized by the present invention. In accordance with an aspect of the present invention, a method of efficient and deterministic alerting of a group of recipients over a wireless network is provided. Each recipient comprises at least one mobile 20 method are provided for reliable, wireless group alerting in device capable of transmitting and receiving data. The method comprises the steps of: storing data relating to recipients, groups and group members, in a memory device, the data comprising a recipient identifier for each of a plurality of recipients, one or more group identifiers corre- 25 sponding to each of respective groups of recipients, the groups each comprising selected ones of the plurality of recipients, and group membership data comprising the recipient identifiers of the selected recipients corresponding to each of the group identifiers; providing the mobile device 30 corresponding to each of the plurality of recipients with at least a subset of the data stored in the memory device comprising at least its corresponding recipient identifier; wirelessly transmitting a group message to the mobile device corresponding to each recipient in a selected group of 35 recipients, each of the mobile devices being configured to receive the broadcast group message and send a response; monitoring for responses to the group message from the selected group of recipients; and storing acknowledgement data in the memory device for the recipients, the acknowl- 40 edgement data comprising an indication of response for each of the recipients that indicates that the group message was received by that recipient, that the group message was read by that recipient, and a reply was sent by that recipient.

#### BRIEF DESCRIPTION OF THE DRAWINGS

The present invention can be further understood with reference to the following description and the appended drawings, wherein like elements are provided with the same 50 reference numerals:

FIG. 1 is a diagram of a group alerting system constructed in accordance with an exemplary embodiment of the present invention:

FIG. 2 is a diagram of a database used in a group alerting 55 system constructed in accordance with an exemplary embodiment of the present invention;

FIG. 3 is an isometric view of a switch or server used in a group alerting system constructed in accordance with an exemplary embodiment of the present invention;

FIG. 4 is a diagram of communication between a client and a server used in a group alerting system constructed in accordance with an exemplary embodiment of the present invention;

FIG. 5 is a diagram of a group alerting system constructed 65 in accordance with an exemplary embodiment of the present invention;

FIG. 6 is a block diagram of a group alerting system constructed in accordance with an exemplary embodiment of the present invention:

FIG. 7 is a flow chart illustrating a sequence of operations for broadcasting a group message and group message acknowledgment in accordance with an exemplary embodiment of the present invention;

FIG. 8 is a flow chart illustrating a sequence of operations for receiving, acknowledging and processing group message at a mobile receiver in accordance with an exemplary embodiment of the present invention; and

FIGS. 9A, 9B and 10 are views of mobile receivers constructed in accordance with exemplary embodiments of the present invention.

#### DETAILED DESCRIPTION

Overview

45

In accordance with the present invention, a system and a system that comprises a database, switch, wireless network, and a plurality of intelligent mobile receivers, and employs a modified two-way paging protocol based on group messaging capability of the Motorola ReFLEX<sup>TM</sup> protocol and a novel ALOHA command for multicast acknowledgement (ACK) from mobile receivers. An encrypted message is broadcast to a group address. This message is received by a number of mobile receivers, each of which then acknowledges back to the system, decrypts the message, displays it to the user, and allows the user to respond, if they belong to the group address. The system employs centralized management to simplify the role of the mobile users and administrators, minimizing configuration and operational human errors that would otherwise result in confusion or lost messages. It also employs novel mechanisms to compress the responses from the receivers to use minimal airtime. The system is particularly relevant to public safety and critical infrastructure operators, where large group dispatches must be delivered quickly and deterministically to a heavily distracted mobile workforce, and their responses must be delivered to the dispatch center efficiently. As such, this system provides a comprehensive, meaningful solution to support distracted users with simple, resilient group messaging. It is to be understood that, while an exemplary embodiment is described herein that uses paging technology, the present invention can also be implemented using a cellular system, a wireless local area network or more specifically WiFi, or other wireless communication technology.

In accordance with an exemplary embodiment of the present invention, a system for group alerting employs a SPARKGAP<sup>TM</sup> network which utilizes a modified version of a protocol called ReFLEX<sup>TM</sup> developed by Motorola, Inc. for two-way paging and Narrowband PCS (NPCS). This system uses a 12.5 KHz channel pair operating in the 900 MHz band. It is to be understood, however, that the group messaging of the present invention can be implemented using other types of protocols and network devices.

In accordance with an aspect of the present invention, a 60 SPARKGAPTM Dispatch Protocol (SDP) is provided as a streamlined means for a computer aided dispatch (CAD) system to communicate with two-way pagers on a SPARK-GAPTM ReFLEXTM network. SPARKGAPTM is a ReFLEX<sup>TM</sup> network solution designed to control one or more base stations and provide two-way paging and mobile data coverage over an arbitrary geographical area. While this solution is similar in some ways to traditional one-way

paging, two-way paging also differs significantly from its one-way counterpart. Two-way pagers acknowledge and reply to messages they receive, and they can originate their own messages. These additional capabilities outperform traditional paging input protocols (e.g., SNPP, TAP and 5 TNPP). In addition, while more suitable second generation paging protocols exist (e.g., SMTP, SMPP, and WCTP), these newer protocols do not expose group membership information necessary for effective, acknowledged group messaging. 10

The SDP of the present invention is a transactional, TCP/IP protocol where the CAD system is the client and the SPARKGAP<sup>TM</sup> is the server. It features synchronous, client-initiated request/response transactions as well as asynchronous server-driven events, minimizing latency and complex-15 ity and delivering a rational solution to the public safety space.

A Dispatch/Response Layer (DRL) is also provided in accordance with the present invention as a layer above the ReFLEX<sup>TM</sup> Air Protocol to support group messaging. The 20 SDP and DRL are analogized as book ends in that they operate on either side of the ReFLEX<sup>TM</sup> network.

ReFLEX<sup>TM</sup> supports personal and information service (IS) messages. Personal messages involve a single recipient, and ReFLEX<sup>TM</sup> enables the receiving pager to acknowledge 25 reception, notify that the user has read the message, and relay multiple-choice responses from the user. IS messages involve an arbitrary group of recipients sharing common group addresses called IS addresses. ReFLEX pagers can be configured with one personal address and multiple IS 30 addresses. IS messages are strictly one-way and ReFLEX<sup>TM</sup> does not support any response or acknowledgement from the recipient group. The present invention, however, adds message acknowledgement, message read notification, and multiple-choice response capability to IS messages, creating an 35 infrastructure for reliable multicast messaging within the ReFLEX<sup>™</sup> protocol. As described further below, the present invention implements two significant changes to conventional 2-way paging. First, it defines a new ALOHA command ('Multicast ACK Command') used by a pager to reply 40 to an IS message. Second, it defines a flag to select which devices are allowed to use this feature.

System Description

A system 10 configured in accordance with an exemplary embodiment of the present invention is depicted in FIG. 1. 45 With reference to FIG. 1, a central switching system (hereinafter referred to generally as 'Switch') 12 connects to a Wireless Network 14 and communicates with a number of subscriber devices (hereinafter referred to generally as 'Receivers') 16 such as pagers, cell phones, or wireless 50 personal data assistants (PDAs), or portable computer running WiFi. Each Receiver is assigned one identifying Primary Address and one or more multiple Group Addresses, and is capable of receiving broadcast alert messages directed to any of its addresses. The Switch 12 comprises a Receiver 55 Database 18 comprising stored information describing receivers, their group membership, and connects to a Wireless Network 14 such as a PCS network employing cell broadcast, a paging network, or a broadcast-capable data network employing group addressing.

With reference to FIG. 2, the Receiver Database 18 comprises an independent table of Receivers 22 and an independent table of Groups 24. Each Receiver row in table 22 contains an identifying personal address, as well as other information specific to a single device 16 and its Wireless 65 Network architecture. Each Group row in table 24 contains an identifying group address, an encryption key, and a

6

symbolic name. A dependent table of Membership 26 provides the many-to-many relationship between Receiver and Group rows. Each Membership row assigns one receiver to one group. Membership rows contain GroupAddress and PersonalAddress columns, identifying a Group and Receiver row, respectively. Each Membership row also contains a ReceiverGroupNumber column, a small mnemonic value that uniquely identifies the Group from other Groups programmed into the same Receiver, and CC ('carbon copy') flag to define specific behavioral aspects of the Receiver. Receivers do not respond to messages received by group addresses if their CC flag is set, while they can respond to messages received by group addresses if their CC flag is clear. This mechanism allows users to monitor alerts to specific groups, without expectation by the source of the alerts for a response.

As administrative changes occur to the Receiver Database 18, configuration transactions are executed over the air with individual Receivers 16 to synchronize their configuration memory with the corresponding data in the Receiver Database 18. The system 10 therefore maintains an up-to-date image in the configuration memory of each Receiver 16, including a list of Group addresses, their ReceiverGroup-Number values, their symbolic names, encryption keys, and CC flags.

With reference to the flow charts in FIGS. 7 and 8, a 'Client' (e.g., a computer-aided dispatch center, a human user, or other network client 20) uses this system 10 to broadcast alert messages to groups of Receivers 16. To do so, the client 20 composes a message, preferably including display content and a list of response strings. The Client 20 then connects to the Switch 12 and requests transmission of the message to a particular group name (block 50). Depending on the architecture of the Wireless Network 14, either the Client 20 or the Wireless Network 14 assigns an identifying field to the message such that user responses can be associated with the correct message.

Upon receipt of the message, the Switch **12** responds to the Client **20** with detailed information on the group such as a list or a count of group members (block **52**). It then encrypts the Group Message, assigns a cyclical message sequence number, and transmits the message to the Group Address (block **54**). As described in more detail below in connection with the SPARKGAP<sup>TM</sup> dispatch protocol (SDP), the Switch **12** receives group message acknowledgment responses from the receivers **16** (block **56**) that are associated with the broadcast group message (block **58**) and provided to the Client **20** (block **60**). Similarly, other types of responses generated as a result of the group message are associated with the broadcast group message (block **62**) and provided to the Client **20** (block **64**).

Upon receiving the Group Message (block 80), the Receivers 16 decrypt the message and display the content, group name, and multiple choice options to the user. Receivers employing paging technology that are not addressed in the group do not receive the message. Alternatively, a system 10 employing cellular broadcast of the message can receive but ignore the message if it is not in the addressed group (block 82). Each Receiver 16 with a CC flag of false 60 transmits one or more acknowledgement codes through the Network 14 back to the Switch 12, specifying message received, message read notifications, and enumerated multiple-choice responses (block 84, 88 and 90). The datagram carrying the acknowledgement code also includes the personal address of the receiver 16, the ReceiverGroupNumber of the group address, and the message sequence number of the message, which together efficiently and uniquely iden-

tify the specific group message at the specific Receiver 16. Each Receiver 16 in the group with a CC flag of true does not transmit an acknowledgment reply to the Switch 12 but rather merely displays the group message (blocks 84 and 86).

Each receiver **16** provides a configuration display for the user. This display allows the user to specify, by group name, how notification should occur for messages received by each group address. Similarly, the Switch provides an administrative human interface that allows a system administrator to set up and maintain the Receivers **16** belonging to each Group.

An Exemplary Computer Aided Dispatch (CAD) System

The foregoing system description discusses the high-level <sup>15</sup> organization and data flow of an exemplary group messaging system **10** that can use any of a variety of network types. With reference to FIGS. **3**, **4** and **5**, the following is a description of an exemplary type of network, that is, a ReFLEX<sup>TM</sup> two-way paging network that incorporates the <sup>20</sup> new group messaging layer of the present invention. FIG. **3** is a SPARKGAP<sup>TM</sup> network controller **12**' which is configured to implement group messaging in accordance with an exemplary embodiment of the present invention. FIG. **4** illustrates the use of a SPARKGAP<sup>TM</sup> network controller or <sup>25</sup> server **12**' in a system configuration **10**' similar to FIG. **1**. FIG. **5** illustrates another system configuration **10**" in accordance with another exemplary embodiment of the present invention.

The SPARKGAP<sup>TM</sup> network controller or server 12' in 30 FIG. 3 provides private two-way paging, mobile data, and wireless email over inexpensive channel pairs in the 900 MHz Enhanced Specialized Mobile Radio (ESMR) band or the Narrowband Personal Communication Services (N-PCS) band. Coverage can be configured for a single building, 35 multiple counties, or state-wide service, for example, supporting small user devices such as pagers and personal data assistants (PDAs) with Motorola's proprietary ReFLEX<sup>TM</sup> protocol. Since the SPARKGAPTM server provides encrypted acknowledgement paging, responders reply 40 immediately to CAD events and other messages directly from their pagers, and Advanced Encryption Standard (AES) encryption protects all transmissions. Since the SPARKGAPTM server 12' supports mobile applications, law enforcement officers can use PDAs as receivers 16 to 45 connect wirelessly with municipal, state, and federal databases to run license checks, warrants, and other mobile applications. Further, the SPARKGAPTM server is useful for automatic vehicle location. Small, inexpensive GPS sending units can be used as receivers 16 to monitor vehicles and 50 heavy equipment, sending real-time location and status information on a 24 hour per day, 7 day per week basis. The SPARKGAP<sup>TM</sup> server 12' can also support wireless e-mail. Users can send and receive secure, wireless email using pagers and PDAs.

The SPARKGAP<sup>TM</sup> server 12' can support one base station 15 or hundreds of base stations 15 in a network 14', each consisting of a standard 900 MHz paging transmitter and ReFLEX<sup>TM</sup> base receiver as shown in FIG. 5. A single station covers a 7-20 mile radius, and a network 14' can 60 coordinate multiple stations using simulcast or cellular arrangements to optimize coverage and capacity. A single channel pair can serve thousands of users, and multiple channels can be aggregated for additional capacity. Even under worst-case peak conditions, the ReFLEX<sup>TM</sup> protocol 65 uses centralized arbitration to prevent contention and channel overloading. 8

In accordance with an exemplary embodiment of the present invention, the SPARKGAP<sup>TM</sup> server **12'** maintains a full packet data layer on top of paging, which is one of the most robust and most reliable communication technologies available, and leverages this foundation into a balanced set of features, coverage, and capacity. The SPARKGAP<sup>TM</sup> server **12'** connects directly to computer-aided dispatch (CAD) systems, provides low latency messaging with virtually unbreakable security, and operates with the lowest cost-per-user and cost-per-coverage-area of any wireless data solution available. For additional resilience, redundant hot standby units maintain network operation even under catastrophic circumstances, keeping first responders connected when they are needed most.

As stated previously, the SPARKGAP<sup>™</sup> protocol and associated server 12' provide a ReFLEX<sup>™</sup> network solution designed to control one or more base stations 15 and provide two-way paging and mobile data coverage with user devices 16 over an arbitrary geographical area. While this solution is similar in some ways to traditional one-way paging, two-way paging also differs significantly from its one-way counterpart. Two-way pagers acknowledge and reply to messages they receive, and they can originate their own messages. These additional capabilities outperform traditional paging input protocols (e.g., SNPP, TAP and TNPP). In addition, while more suitable second generation paging protocols exist (e.g., SMTP, SMPP, and WCTP), these newer protocols do not expose group membership information necessary for effective, acknowledged group messaging.

Client 20/Server 12 Protocol

In accordance with an aspect of the present invention, a SPARKGAP<sup>TM</sup> Dispatch Protocol (SDP) is provided as a streamlined means for a computer aided dispatch (CAD) system 20' to communicate with two-way pagers 16 in, for example, a SPARKGAPTM ReFLEXTM network 14'. It is to be understood, however, that the group messaging of the present invention can be implemented using other types of protocols and network devices. The SDP of the present invention is a transactional. TCP/IP protocol where the CAD system is the client 20' and the SPARKGAPTM network controller 12' is the server. It features synchronous, clientinitiated request/response transactions, as well as asynchronous server-driven events, to minimize latency and complexity and deliver a rational solution to the afore-mentioned issues relating to public safety and rapid response and communication. With reference to FIG. 6, the server or switch 12 or 12' comprises a memory device 32 and processor 34, which can be programmed to implement the SDP, as well as an interface 30 to the network 14 or 14'.

With further reference to FIG. 4, when employing SDP, the CAD system or client 20' connects to the SPARKGAP<sup>TM</sup> server 12' using TCP/IP on port 55000. The CAD system or 55 client 20' initiates transactions with the SPARKGAP<sup>TM</sup> server 12' using a synchronous request/response model, that is, the CAD system 10' sends the SPARKGAP<sup>TM</sup> server 12' a request from a client 20', the SPARKGAP<sup>TM</sup> server 12' takes an action, and then the SPARKGAP<sup>TM</sup> server 12' sends 60 the CAD system client 20' a response. Additionally, in order to minimize latency in delivering responses from the pagers, the SPARKGAP<sup>TM</sup> server 12' also sends asynchronous event notifications to the CAD system client 20' regarding message progress and responses from individual pagers.

The SDP will now be described in further detail. A description of protocol data units, transactions and events follows.

1. SDP Protocol Data Units

SDP requests, responses, and events are implemented as atomic protocol data units (PDUs) transmitted by the client **20** or **20'** and server **12** or **12'** using preferably a TCP/IP network. PDUs are serialized, and preferably always transmitted contiguously in their entirety. In other words, a node preferably never interrupts a partially transmitted PDU to begin another PDU. A PDU is preferably encoded using ASCII plain text, and consists of an identifying header followed by a collection of name/value attributes enclosed, <sup>10</sup> as shown below, in curly brackets (braces).

1.1 Syntax

PDUs are preferably encoded using ASCII plain text according to the following specification:

Client-to-server transmissi	Client-to-server transmission syntax:		
"request" <request-number< td=""><td>r&gt; <request-type> "}" <attribute-list> "}"</attribute-list></request-type></td></request-number<>	r> <request-type> "}" <attribute-list> "}"</attribute-list></request-type>		
Server-to-client transmissi	on syntax:		
"event" <event-type> "{"</event-type>	<attribute-list> "}"</attribute-list>		
"response" <request-numb< td=""><td>er&gt; "{" attribute-list "}"</td></request-numb<>	er> "{" attribute-list "}"		
where,	. ,		
<request-number></request-number>	: := <integer></integer>		
<request-type></request-type>	::= token		
<event-type></event-type>	: : token		
<attribute-list></attribute-list>	: : <attribute> [<attribute-list i<="" td=""></attribute-list></attribute>		
<attribute></attribute>	: := attribute-name "" attribute-value ";"		
<attribute-name></attribute-name>	: : token		
<attribute-value></attribute-value>	: := <integer> <string></string></integer>		
<integer></integer>	: := Base10 Integer Expression		
<string></string>	: : string enclosed in double quotes		

#### An example PDU exchange is illustrated as follows:

CAD to SPARKGAP ™ request 5066 SendMessage	SPARKGAP TM to CAD
{ CadEventID="#CTYF041820	177 <b>7"</b> ·
MessageID="2004";	5772,
DestinationID=Fire1;	
Display="Calling All Cars";	
AlertResponse=0;	
ReadResponse=1;	
MCR="On My Way";	
MCR="Busy";	
MCR="On Scene";	
}	
	Response 5066
	{
	ResultCode=0;
	ResultText="Message Queued";
	};
	Event PagerResponse
	{
	Timestamp="07082004130553EST";
	MessageID="2004";
	CadEventID="#CTYF041820772";
	PagerID="229030020";
	PagerName="Doe, John";
	MessageRead=1;
	}

The SDP of the present invention preferably supports two attribute types, with string or integer values. Integer values are simply unsigned integers with no more than 32 significant bits, described using base-10 notation. Strings are simply printable ASCII strings contained in double quotes, and supporting the following escape sequences:

\n	New Line	
\r	Carriage Return	
\**	Double Quote	

10

1
-continued
Commute

\\ \ <del>####</del>	Backslash An octal value	

1.3 The Timestamp Attribute

All events contain a timestamp attribute marking the creation of the event. A timestamp value contains a string in a specific format:

MMDDYYYYHHMMS ST

Where:

15

20

25

30

40

55

60

MM is the 2-digit month (1-12)

DD is the 2-digit day of the month (1-31)

YYYY is the 4-digit year

HH is the 2 digit hour (0-23)

MM is the 2 digit minute (0-59)

SS is the 2 digit second (0-59)

T is the 1-4 character time zone abbreviation

1.4 Attribute Order

In some cases, attribute order is significant. For illustrative purposes, receiving nodes are expected to read and decode attributes from first to last in the PDU.

2. Transactions

A transaction is exchanged on the network as a request from the client, some action by the server, and a response from the server. The SDP preferably includes three transactions described below:

- Login
- SendMessage

QueryMessage

2.1 Login

The Login transaction establishes the identity of the CAD client **20** or **20**' for purposes of reconnection. Should a <sup>35</sup> TCD/ID

TCP/IP connection be terminated, the SPARKGAP<sup>™</sup> sever **12**' will queue events awaiting a reconnection.

2.1.1 Request

The request PDU contains the following attributes:

User (string, mandatory): This value contains the name or identity of the CAD system client **20** or **20**', which preferably must match an entry in a SPARKGAP<sup>TM</sup> CAD account database in the database **18**.

Password (string, optional): This value contains the 45 access password for the CAD system client **20** or **20**'. If the CAD account is set up without a password, then this attribute is not required.

Version (integer, mandatory): This value specifies the protocol version that the CAD system client **20** or **20**' is <sup>50</sup> requesting for this session. The version is conveyed as the major number multiplied by 100 and added to the minor number. For illustrative purposes, this attribute value is 100. 2.1.2 Response

The response PDU contains the following attributes:

ResultCode (integer, mandatory): This value contains the result code of the transaction.

ResultText (string, optional): This value contains a human readable message string describing the result of the transaction.

Version (integer, mandatory): This value specifies the protocol version that the SPARKGAP<sup>TM</sup> sever 12' is supporting for this session. The version is conveyed as the major number multiplied by 100 and added to the minor number.
65 For illustrative purposes, this attribute value is 100.

System (string, optional): This value contains an identifying description of the SPARKGAP<sup>TM</sup>-based system 10'.

## 2.1.3 Example

This example illustrates a CAD system client **20** or **20**' logging into a SPARKGAP<sup>TM</sup> server **12**' as user "ECD911," requesting version 1.0 of the protocol. The SPARKGAP<sup>TM</sup> server **12**' grants the login and acknowledges version 1.0 <sup>5</sup> support.

CAD to SPARKGAP ™ request 5066 login {	SPARKGAP TM to CAD
User="ECD911";	
Password="GHTy778";	
Version=100;	
}	
-	Response 5066
	{
	ResultCode=0;
	Version=100;
	ResultText="Connection
	Complete";
	System="Sparkgap ESN 04000022";
	}
l.	-

2.2 SendMessage

The SendMessage transaction queues a message for delivery for one or more pager recipients **16**. The transaction only queues the message for processing. As the message is processed and responses are received, a sequence of events will convey the results back to the CAD system **10**'.

2.2.1 Request

The request PDU contains the following attributes

MessageID (string, mandatory): This value uniquely identifies the message from the client (CAD) **20** or **20**' perspective. An identical MessageID attribute will be included in all subsequent events related to this message.

CadEventID (string, optional): This value uniquely identifies the precipitating CAD event. If present, an identical CadEventID attribute will be included in all subsequent events related to this message.

DestinationID (string, mandatory): This value specifies <sup>40</sup> the target audience for the message. The DestinationID corresponds to the name of a group of pagers or an individual pager in the SPARKGAP<sup>TM</sup> database. The PDU may contain multiple DestinationID attributes, in which case the message will be directed to an aggregated group representing the net total of all recipients.

GroupDetail (integer, optional): This value conveys the client's desire to receive detailed information about group recipients in the transaction response. If this field is present 50 and set to a non-zero value, then the response will include a PagerID and PagerName attribute for each constituent number of the group. If the GroupDetail attribute is not present or set to zero, then this information will not be included in the response. 55

Display (string, mandatory): This value contains the actual display message to be read by message recipients. Multiple Display attributes are arranged in the order they appear into a single unbroken message.

AlertResponse (integer, mandatory): If present and set to 60 a non-zero value, this value instructs the SPARKGAP<sup>TM</sup> server **12**' to notify the CAD client **20**' as pagers **16** receive the message and alert their users.

ReadResponse (integer, optional): If present and set to a non-zero value, this value instructs the SPARKGAP<sup>TM</sup> server **12**' to notify the CAD client **20**' as users display the message on their pager.

MCR (string, optional): If present, MCR attributes specify "multiple-choice responses" to be presented to the user as reply options. Multiple MCR attributes may be included in the request. The first MCR encountered is number 0, the second is number 1, and so on. As users reply to the message, the SPARKGAP<sup>TM</sup> server **12**' will relay appropriate PagerReply events to the CAD client **20**'.

2.2.2 Response

The response PDU contains the following attributes:

ResultCode (Integer, mandatory): This value contains the result code of the transaction.

ResultText (string, optional): This value contains a human readable message string describing the result of the trans-15 action.

GroupSize: This value specifies the total number or recipient members in the group.

PagerID (String, mandatory): This value contains the identification of one pager in the aggregate destination <sup>20</sup> group. The presence of this attribute signifies that a corresponding PagerName attribute will follow. Together, these two fields are duplicated for each member of the total pager destination group.

PagerName (string, optional): The value contains the name of the pager user corresponding to the last PagerID value.

2.2.3 Example

This example illustrates a CAD system or client **20**' <sub>30</sub> sending the message "Calling all cars" to two dispatch groups, Fire1 and Fire34. The CAD system client **20** requests notification from each pager **16** when the users read the messages, but not when the pagers alert. The request includes a CadEventID and a MessageID so that the CAD <sub>35</sub> system can properly categorize forthcoming events related to this message. The SPARKGAP<sup>TM</sup> server **12**' queues the message and returns a successful result code in the response.

CAD to SPARKGAP ™	SPARKGAP ™ to CAD
request 5066 sendmessage {	
CadEventID="#CTYF041820	0772";
MessageID="2004";	
DestinationID="Fire1";	
DestinationID="Fire34";	
GroupDetail=1;	
Display="Calling All Cars";	
AlertResponse=0;	
ReadResponse=1;	
MCR="On My Way";	
MCR="Busy";	
MCR="Already On Scene";	
}	Response 5066
	{
	ResultCode=0;
	ResultText="Message Queued";
	GroupSize=892;
	}

2.3 QueryMessage

The CAD client **20**' initiates a QueryMessage transaction to discover present status of a previously sent message. The transaction response provides details about the message status as well as the status of all message recipients.

2.3.1 Request

MessageID (string, mandatory): This value identifies the 65 message to be queried. It preferably must match the MessageID attribute of the SendMessage request that created the message.

## 2.3.2 Response

The response includes a message status, and a number of member status values in the form of an attribute group, PagerID, PagerName, PagerStatus. These three attributes may appear multiple times in the response to convey the status of multiple pagers in the message's aggregate destination group.

13

ResultCode (integer, mandatory): This value contains the result code of the transaction. If this value is not zero, then 10 the MessageStatus, PagerID, PagerName, and PagerStatus fields will not be present.

ResultText (string, optional): This value contains a human readable message string describing the result of the transaction.

MessageStatus (integer, mandatory): This value contains the present status of the message, as described in the table below.

PagerID (string, mandatory): This value contains the <sup>20</sup> identification of one pager in the aggregate destination group. The presence of this attribute represents that a corresponding PagerName attribute may follow, and that a PagerStatus attribute will follow. Together, these two or three fields are duplicated for each member of the pager <sup>25</sup> group total pager destination group.

PagerName (string, optional): This value contains the name of the pager user corresponding to the last PagerID value.

PagerStatus (string, mandatory): This value contains the status of the pager user corresponding to the most recent PagerID value in the PDU. PagerStatus values are enumerated in the table below.

PagerStatus and MessageStatus value enumerations are described below:

PagerStatus Values		
Value	Description	
"Pending"	The message is pending for transmission.	
"Sent"	The message has been sent to the device but not yet acknowledged in any way.	
"Received"	The message has been successfully received by the device.	
"Read"	The message has been read by the user.	
"Answered"	The user has answered the message	

MessageStatus Values		
Meaning	Description	
"Pending" "Sent"	The message is pending for transmission. The message has been transmitted and is open	
"Closed"	for replies. The message is closed.	

#### 2.3.3 Example

This example illustrates a CAD system client **20**', querying for the message **2004**. The SPARKGAP<sup>™</sup> server **12**' returns a MessageStatus of "Sent" to indicate that the <sup>65</sup> message has been sent, and it returns individual deliver status codes on the four members of the group.

CAD to SPARKGAP ™	SPARKGAP ™ to CAD
request 5067 sendmessage	
{	
MessageID="2004";	
}	
	Response 5067
	{
	Result=0;
	MessageStatus="Sent";
	PagerID="229030020";
	PagerName="Doe, John";
	PagerStatus="Read";
	PagerID="229030109";
	PagerName="Doe, Jane;
	PagerStatus="Sent";
	PagerID="229030043"
	PagerName="Orwell,
	George";
	PagerStatus="Read";
	PagerID="229030025";
	PagerName="Miller, Mark";
	PagerStatus="Answered";
	}

Events

30

35

40

45

50

55

SDP allows the SPARKGAP<sup>TM</sup> server **12**' to send asynchronous events to the CAD system client **20**' to notify it of message activity on the network. SDP includes two events: PagerReply

MessageComplete

3.1 PagerReply

This event informs the CAD system client 20' that a recipient pager 16 has responded in some way to a message. The event contains the following attributes

Timestamp (string, mandatory): This value specifies the time that the SPARKGAP<sup>TM</sup> server **12**' received the information from the pager.

MessageID (string, mandatory): This value identifies the message, matching the MessageID attribute value of the SendMessage request that created the message.

CadEventID (string, mandatory): This field is preferably only present if a CadEventID attribute existed in the Send-Message request that created the message. If it is present, it matches the value in the SendMessage request.

PagerID (string, mandatory): This value contains the identification of the pager issuing the reply.

PagerName (string, optional): This value contains a descriptive name of the pager user.

UserAlerted (integer, optional): If this attribute is present and its value is non-zero, it means that the message was successfully received by the pager 16 and the user was alerted.

MessageRead (integer, optional): If this attribute is present, it means that the user displayed the message on the pager 16.

McrValue (integer, optional): If this attribute is present, the user selected a multiple-choice reply value indicated by the value.

McrText (string, optional): If this attribute is present, it contains the actual text of the selected multiple-choice reply. MessageText (string, optional): If this attribute is present,

it contains a manually typed response from the pager.

The PDU preferably will not aggregate events, but rather 60 it will contain either UserAlerted, MessageRead, McrValue (and McrText), or MessageText. It preferably will not contain a combination of these fields. Each distinct pager response will arrive in its own event PDU with its own timestamp value.

In the following example, Pager 229030020 (John Doe) has responded to message **2004** with multiple-choice response number 2.

CAD to SPARKGAP ™	SPARKGAP TM to CAD
	Event PagerResponse
	{
	Timestamp="07082004130553EST";
	MessageID="2004";
	CadEventID="#CTYF041820772";
	PagerID="229030020";
	PagerName="Doe, John";
	UserAlerted=1;
	MessageRead=1;
	McrValue=2;
	McrText="Already On Scene";
	1

3.2 MessageComplete

This event informs the CAD system client 20' that a 15 message has transitioned to the closed state. The message record will remain in memory 18 for some time, but the system will no longer accept pager responses for it. This event contains the following attributes:

Timestamp (string, mandatory): This value specifies the 20 time that the SPARKGAP<sup>TM</sup> closed the message.

MessageID (string, mandatory): This value identifies the message, matching the MessageID attribute of the Send-Message request that created the message.

CadEventID (string, mandatory): This value is only pres-<sup>25</sup> ent if a CadEventID attribute existed in the original Send-Message request that created the message, and if it is present, it matches the value in the SendMessage request.

In this example, SPARKGAPTM announces that Message 2004 is closed:

CAD to SPARKGAP ™	SPARKGAP™ to CAD Event MessageComplete { Timestamp="07082004130553EST"; MessageID="2004"; CadEventID="#CTYF041820772";
	}

Result Codes SDP supports the following result codes:

0	Transaction Completed Successfully
1000	Badly formed PDU
1001	Unknown recognized Request
2000	Invalid User/Password
3000	Message Queue Full - Try Again Later
3001	Unknown MessageID
3002	Unknown DestinationID
3003	Missing Required Attribute

Server or Switch 12/Mobile Receiver 16 Protocol

A Dispatch/Response Layer will now be described which is a layer above the ReFLEX<sup>™</sup> Air Protocol that supports group messaging between a client 20 or 20' and a mobile 55 device 16 in accordance with the present invention. The SDP and DRL are analogized as book ends in that they operate on either side of a ReFLEX network 14'.

1. Introduction

The present invention preferably provides for acknowl- 60 edged group messaging support for the ReFLEX<sup>™</sup> protocol. The ReFLEX<sup>™</sup> protocol supports personal and information service (IS) messages. Personal messages involve a single recipient, and ReFLEX<sup>TM</sup> enables the receiving pager to acknowledge reception, notify that the user has read the 65 message, and relay multiple-choice responses from the user. IS messages involve an arbitrary group of recipients sharing

common group addresses called an IS addresses. ReFLEX pagers can be configured with one personal address and multiple IS addresses. IS messages are strictly one-way, and ReFLEX<sup>™</sup> does not support any response or acknowledgement from the recipient group.

The present invention adds message acknowledgement, message read notification, and multiple-choice response capability to IS messages, creating an infrastructure for reliable multicast messaging within the ReFLEX<sup>™</sup> protocol. To this end, the present invention defines a new ALOHA command (Multicast ACK Command), and defines a flag in the 'Change Registration Command' to select which devices are allowed to use this feature.

The Dispatch/Response Layer (DRL) provides efficient and high-performance group and personal messaging over a ReFLEX<sup>TM</sup> network 14' between the server 12' and the user devices or receivers 16. DRL uses binary IS vectors and multicast ACK commands to deliver dispatch messages to groups of users and receive individual responses. It also provides a simple structure for personal messaging between individuals, and it is designed to operate over the Secure Paging Layer (SPL). SPL is an obvious, open-source encryption standard based on AES. This system 10 or 10', however, can be implemented with other encryption methods.

2. Overview

30

DRL supports both group and personal messages.

2.1 Group Messages

Group Messages are broadcast to a group of one or more pagers 16 using ReFLEX<sup>™</sup> IS addresses. A Group Message includes a specially-formatted ReFLEX<sup>™</sup> binary message broadcast by the network 14' to a group of pagers 16, and a number of ReFLEXTM Multicast ACK Command responses from the pagers 16 back to the network 14'. This type of 35 message can contain a display message, a supervisory command, or both.

2.2 Personal Message

Personal messages are sent between a single pager 16 and the network 14' using a ReFLEX<sup>TM</sup> personal address. A 40 Personal Message includes a specially-formatted ReFLEX<sup>TM</sup> binary message sent from the network to a pager, or a ReFLEX<sup>TM</sup> long inbound message from the pager to the network. Additionally, pagers may transmit ReFLEX<sup>™</sup> ACK Responses, Multiple-Choice Commands, 45 and Transaction Control Commands in response to forward messages.

The present invention provides for acknowledged group messaging support for ReFLEX<sup>TM</sup> protocol. The Multicast ACK command is a new ALOHA command used by a pager 50 16 to reply to an IS message. This command's MSN refers not to the device personal address, but instead to an IS address selected from the device codeplug with a 4-bit enumeration field. The 30-bit IS address itself is synchronized between the pager 16 and its home switch or server 12', using means similar to those provided by the open ReFLEX Exchange Protocol (RXP) and the Motorola Generic Over-The-Air Programming Protocol (GOTAP).

The 'Multicast ACK Command' contains a message sequence number (MSN), a 4-bit IS address identifier (ai) and a 7-bit reply identifier (mr). The IS address identifier specifies the IS address programmed into the pager, and MSN identifies the message being replied to, and the reply identified indicates the enumerated reply code.

The Multicast ACK Command reply identifier can specify responses pre-programmed in the pager (codes 0 through 63), responses embedded in the group message (codes 64 through 111), or supervisory messages, as follows:

124	Message received by pager	
125	Message received by pager and read by user	
126	Message received but could not be decoded	Field Name
127	Message received with transmission errors	

The network 14' responds to the 'MulticastACK Command' with a 'Standard ACK' (Motorola ReFLEX 2.7.3 Specification, Section 3.10.9.2). In order to control where this feature is available (and which devices may use it,), bit 10 d4 of the 'Registration Grant' type 'Change Registration Command' (3.10.8.1) is redefined from 'reserved' to RM. An RM value of zero restricts the pager from transmitting the 'MulticastACK Command'. An RM value of one enables the pager to transmit the 'MulticastACK Command.' 15

On a per-message basis, the RE and RD bits (alphanumeric and binary vectors, respectively) determine whether the Multicast ACK Command may be transmitted for any particular IS message. If RE is 1 (or RD=0), and RM=1 during the last 'Registration Grant' seen by a device 16, then 20 it may transmit 'Multicast ACK Command' packets related to the message. Application protocols (such as Motorola FLEXSuite, and higher-level protocols) will determine which specific 'Multicast ACK Command' are appropriate for the message. 25

2.3 Device 16 Capabilities And Behavior

2.3.1 Multicast ACK Command

DRL uses ReFLEX<sup>TM</sup> IS addresses for personal messaging. Compliant DRL Devices 16 preferably support the Multicast ACK Command described above, and they sup- 30 port an additional non-volatile configuration bit for each IS address in their codeplug. This flag is called the 'CC' or "carbon copy" flag, and it serves to disable Multicast ACK Command responses on the specified IS address. The device 16 preferably supports at least 16 IS addresses and 16 CC 35 bits, which are automatically synchronized over the air using GOTAP or similar means.

2.3.2 Performance

DRL is designed to support public safety, law enforcement, and other applications where timely delivery of per- 40 sonal and group messages is paramount. DRL devices 16 preferably support ReFLEX<sup>TM</sup> protocol version 2.7.3 reduced latency operation, in which they will examine each frame for IS or personal messages.

2.3.3 User Interface

DRL messages follow the 'e-mail' model and can include a from-address, a to-address, a subject and a message body. DRL devices 16 include one or more IS addresses configured for DRL group messaging, including a CC flag (set through GOTAP) and a group name (such as ladder46', 50 'Hazmat', or 'BerkelyEMST) maintained through DRL. Users can select alert options per IS address, using the symbolic name of the address to assist the user in organizing his in-box. Personal messages and group messages can appear in the same mailbox; group addresses preferably 55 should respond to the message: display the name of the group as the from address.

3. Message Structure

DRL preferably uses ReFLEX<sup>™</sup> long binary messages adhering to the Motorola Route to Alternate Host (RAH) protocol as described in the Motorola FlexSuite<sup>TM</sup> of 60 Enabling Protocols Specification Document. Preferably all DRL messages include a Message Header followed by Message Content.

3.1 Message Header

Headers can include the RAH SIF (Ox11) and RAH 65 Address ID (0x2d), followed by a DRL message type, as follows

"
x

DRL Message Header		
Field Name	Byte Length	Description
SIF	1	RAH SIF (0x11)
Address ID	1	RAH Address ID (0x2d)
Туре	1	DRL Message Type

3.2 Message Content

Content type is identified by the Type field, as follows

	Туре	Description
5	0	Ignore Message Group Message
	2	Personal Forward Message
	3 4	Personal Reverse Message Personal Response Message
	5-255	Reserved

The message content consists of a sequence of octets following immediately after the Type field of the long message header.

4. Group Message

A Group Message preferably consists of a one-to-many broadcast message with recipient confirmation and reply options. Group alerts are transmitted as ReFLEX<sup>™</sup> 1-Way binary IS messages with a DRL Type code of 1.

4.1 Forward Message

The group dispatch message initiates the group dispatch transaction, conveying a display message to a number of pagers. It is a DRL long message transmitted using a ReFLEX<sup>™</sup> 1-way personal or IS address, and it contains a 1-byte Control field, and a Display field consisting of a number of null-terminated strings encoded according to the PACK7 format described in Appendix D of the Motorola FlexSuite<sup>™</sup> of Enabling Protocols Specification Document.

Dispatch Message Content		
Field Name	Byte Length	Description
Control Opcode Operand Display	1 1 Variable Variable	Control Flags Execution opcode Execution operand NULL-Terminated Display String List.

The Control field specifies how the pager 16 should respond. Opcode and Operand fields specify auxiliary action the device 16 should take in addition to or instead of displaying the message, and the Display field contains the actual display message.

4.1.1 Control Field

45

The Control field provides guidance on how the pager 16

Control Flag Definitions			
Bit	Name	Description	
0 1 2 3-7	AckReceipt AckRead UseMcr Reserved	Acknowledge receipt of the message Acknowledge reading of the message Provide the user a multiple choice response Reserved flags (set to zero)	

An AckReceipt value of 1 instructs the pager 16 to generate a ReFLEX™ Multicast ACK when the message is

received, and an AckRead value of 1 instructs the pager to generate a Multicast ACK when the message is read by the user. A UseMCR value of 1 instructs the pager provide a multiple-choice response list to the user, including responses programmed into the pager as well as responses embedded 5 into the message itself.

4.1.2 Operand/Opcode Field

Opcode and Operand fields specify auxiliary action the device 16 should take in addition to (or instead of) displaying the message. The Opcode field is a one byte value divided into upper and lower 4-bit fields. The upper 4 bits specifies the octet length of Operand, and the lower 4 bits specifies the action to be taken. The lower 4 bits use the following enumerations:

Operand Values				
Opcode	Operation	Description		
0 1 2 3-15	No Operation Assign Name Execute Reserved	Take no action Assign Group Name to Address Execute Alerting Sequence Reserved		

4.1.2.1 Opcode '0'-No Operation

This opcode specifies no operation and should be ignored. 4.1.2.2 Opcode '1'-Assign Group Name To Address

This opcode instructs the receiver 16 to assign a symbolic group name to the IS address, which are contained as one 30 from one point to another. Personal Forward Messages are character per byte in the next 0-15 bytes. An operand length of zero implies 'no name,' while a length of 1-15 bytes indicate a 1-15 character long name.

4.1.2.3 Opcode '2'-Execute Alerting Sequence

This opcode instructs the receiver to execute a pre- 35 programmed, external alerting sequence, such as a generating a public address tone, closing a relay contact or performing a sequence of relay closures, or printing the message. The first operand byte specifies the sequence to execute, which defaults to zero if no operand data is present. 40 Operand data bytes 1-15, if present, contain additional parameters specific to the sequence. Devices that do not support this feature should ignore this opcode.

4.1.3 Display Field

The Display field is one continuous Pack7 field containing 45 a list of null-terminated strings. These strings include, in order, the message subject, the message body, and up to 16 optional multiple-choice response strings. The subject and body are displayed to the user, and the response strings are presented as a list.

4.2 Multicast ACK Command Response

Under certain circumstances, the device may respond to the message with one or more Multicast ACK Commands. This behavior depends on 4 factors:

values of the RD bit in the message vector,

the Control field of the message,

the RM value of the last 'Registration Grant' seen by a device, and

the Multicast Ack Enabled flag of the IS address used If RD=1 and RM=0, or Multicast Ack Enabled=0 then this 60 command must not be used. Otherwise, the command should be sent under the following circumstances:

Upon Message Receipt

If AckReceipt of the Control field is 1, then the device 16 queues a Multicast ACK Command with mr=124 into its 65 transmit queue when it receives a complete, error-free message.

Upon the User Viewing the Message

If AckRead of the Control field is 1, then the device 16 queues a Multicast ACK Command with mr=125 into its transmit queue when it receives a complete, error-free message.

Upon the User Selecting a Reply

If UseMcr of the Control field is 1, then the device 16 gives the user the option to select a reply string from an aggregated list including the replies programmed into the device and the replies embedded in the Display field. If the user selects a string, then the device 16 queues a Multicast ACK Command with mr=[0,111] into its transmit queue. Codes 0-63 are reserved for responses programmed in the pager, and codes 64-111 are reserved for any response strings in the Display field. The user may respond to the <sup>15</sup> message multiple times.

Subsequent Multicast ACK Commands associated with the same message can be optimized, and some of them can be overlooked without loss of information. For instance, an mr of 125 or an mr in the [0,111] range implies that the 20 message has been received and viewed. Depending on how fast the user reads and/or responds to a message, and depending on the ALOHA randomization interval of the system, the pager 16 may be able to skip transmission of Multicast ACK Response commands with mr values of 124 25 and 125 and simply transmit the multiple-choice reply code [0,111]. When possible, this is desirable in order to reduce

congestion of the return channel.

5. Personal Message

A Personal Message is a human-readable message carried sent by the network 14' to one pager 16, and Personal Reverse Messages are sent by the pager 16 to the network 14'. The DRL model for Personal Messages is similar to an abbreviated version of SMTP.

5.1 Personal Forward Message

A Personal Forward Message is transmitted by the network 14' to the pager 16. It contains Display field consisting of a number of null-terminated strings in FlexSuite Pack7 format.

This message type can be delivered as a one-way or two-way long binary message to single pager 16, with acknowledgement, read response, and multiple-choice replies transmitted back using the ReFLEX<sup>TM</sup> signaling layer. Display contains an ordered list of strings: a fromaddress, a subject, a body, and an optional list of multiplechoice replies.

5.2 Personal Reverse Message

A Personal Reverse Message is transmitted by the pager 16 to the network 14'. It contains Display field consisting of 50 a number of null-terminated strings in FlexSuite Pack7 format.

This message is delivered as a ReFLEX<sup>™</sup> long inbound binary message. Display contains an ordered list of strings: a to-address, a subject, and a body.

Exemplary Tactical Alerting System

55

ReFLEX pagers are not fixed on a single channel for service, but rather scan continuously for a better, stronger, or more appropriate signal to serve them. This background scanning facilitates the present invention since it is this ability that allows these devices to seek out the correct channel for temporary use at the scene of an event.

In accordance with an exemplary embodiment of the present invention, a pager 16 is provided as shown in FIGS. 6, 9A, 9B and 10. With reference to FIG. 6, the pager 16 comprises a processor 38 programmed to implement the DRL, among other operations, a memory 36 for storing, for example, group configuration information, a display 44 and

an interface 40 to the network 14. The pager 16 can be connected directly to a user interface 42 for facilitating customization of the group configuration information, for example, to allow the pager 16 to respond differently to messages directed to different group addresses. As shown in 5 FIGS. 9A and 9B, the pager 16 has a display for displaying different screens and different options thereon. For example, the main screen shown on the display 44 in FIG. 9A indicates time and date and a menu listing such options as "VIEW RECEIVED MSGS", "VIEW TRANSMITTED 10 MSGS", "SEND A MESSAGE" and "SERVICE SET-TINGS". As shown in FIG. 9B, the pager 16 can be provided with a charger console 100 which can also have an input to the user interface 42. As shown in FIG. 10, the pager 16 can be provided with a QWERTY keypad 102, among other 15 buttons and controls.

The pager 16 can be used by responding personnel on a day-to-day basis as a wide-area alerting device, but also as a tactical alerting device at the scene of an incident. The pager preferably operates on any programmed ReFLEX<sup>TM</sup> 20 2.7.x network. If an on-scene SPARKGAP<sup>™</sup> (for instance, mounted into a mobile communications center) is operating with its own base station and an RXP connection to the wide area system, the pager 16 can register with the on-scene SPARKGAP<sup>TM</sup> when the responder arrives. When the pager 25 16 arrives at the site of an event with an established on-scene network such as the switch 12' (e.g., the SPARKGAPTM server), the pager 16 automatically finds this system 10, switches to the proper channel, and registers. As long as that pager 16 is in the coverage area of the on-scene SPARK- 30 GAPTM server 12', it will be a part of the community of pagers 16 receiving messages from the command post for that particular occurrence. Once the on-scene network is shutdown, or the responder leaves the coverage area, the pager 16 will re-register on the wide-area system. 35

The on-scene SPARKGAP<sup>™</sup>, and pagers, can be preloaded with one or more IS addresses reserved for tactical alerting. Incident commanders can send messages to these IS addresses to notify users on-scene of impending tactical issues, such as imminent structural failure or impending 40 chemical release. In addition to the ability to automatically find the channel being used at the scene of a major event, the pager **16** is also equipped with louder than normal (>85 dB at 30 cm) alerting tone and strong vibrator to ensure the user is aware of an incoming message. With appropriate configu-45 ration, tactical alert messages can be sent to specific groups of user, or to all users on scene. Additionally, AES encryption is available to prevent inappropriate interception of tactical alerts.

Because the on-scene system is connected by RXP to the 50 wide-area network, pagers also continue to send and receive normal personal and group messages from the wide area system. However, the pager can be configured with unique alert tones to allow personnel to recognize incoming tactical messages, and the on-scene SPARKGAP can even tempo-55 rarily configure local devices so that they only alert the user when tactical messages are received.

Modern wide-area paging networks utilize the 900 MHz band of radio spectrum. Some of these channels are dedicated to the NPCS Radio Service (FCC Part 24) and others 60 are found in Business and Industrial Radio Service (FCC Part 90) making them available to a wide range of system operators. The pager **16** uses frequencies in either or both of these channel segments based on programming within the paging device itself. 65

When a major public safety event occurs, it is normal for the involved agencies to establish a command post at or near the scene of the event. Many times this is a motor home-style vehicle equipped to resemble a control room with banks of computers, radios and a meeting area used for staff briefings. As a critical part of this command post, a SPARKGAP<sup>TM</sup> server 12' can be installed to control the ReFLEX<sup>TM</sup> paging devices 16 carried to the scene by various responders. Once this system 10' (FIG. 4) is activated, pagers 16 that are preprogrammed with the on-scene channels would lock onto the network at the scene and check in. A display of all registered paging devices could be used to monitor the presence of personnel as they arrive.

If it was necessary to call a general evacuation of the scene, this message would be sent via the server **12**' and each device **16** would acknowledge receipt and reading of the message. Paging allows the message to be sent to multiple users at the same time. The site command personnel would have an instant view of those who did not respond to the alert and could take immediate alternative action to get the message to them.

In this way, paging is analogous to an electronic equivalent of a lifeline attached to each person at the scene. Notifying them to evacuate by sending an alert message would be like pulling on that line and getting a tug as a response. The structure of a paging network provides the highest efficiency when it comes to alerting multiple users to an important message. And more importantly, the system **10** or **10**' of the present invention gives the incident commander a confirmed indication that the message was received and read by the personnel to whom it was sent.

It will be appreciated by those skilled in the art that the present invention can be embodied in other specific forms without departing from the spirit or essential characteristics thereof. The presently disclosed embodiments are therefore considered in all respects to be illustrative and not restricted. The scope of the invention is indicated by the appended claims rather than the foregoing description and all changes that come within the meaning and range and equivalence thereof are intended to be embraced therein.

#### What is claimed is:

**1**. A method of transmitting a message from a network client to a plurality of recipients in a wireless communication network, said plurality of recipients sharing a common group identifier, said method comprising:

- receiving a communication from the network client, the communication including a request for transmission of the message to recipients associated with the common group identifier;
- transmitting a communication to the network client, the communication comprising group information identifying: (a) a count of those recipients having the common group identifier, or (b) recipient identifiers of those recipients having the common group identifier;
- transmitting the message to those recipients having the common group identifier via the wireless network;
- receiving acknowledgment responses from respective ones of the recipients having the common group identifier via the wireless network in response to each respective recipient's receipt of the message, the acknowledgement responses each comprising recipient identifying information and an indication of successful receipt of the message;
- storing, for those recipients having the common group identifier, the respective recipient identifying information for each respective recipient and a corresponding message alert status indicator indicating at least one of (a) receipt of the message by the respective recipient, or

21

(b) that the message has been sent, but not received by the respective recipient; and

providing indications of respective ones of said acknowledgment responses to the network client.

2. A method as claimed in claim 1, wherein respective 5 ones of the indications of said acknowledgment responses are provided to the network client responsively to respective notifications that the message has been received by respective recipients.

**3**. A method as claimed in claim **1**, wherein respective 10 ones of the indications of said acknowledgment responses are provided to the network client responsively to respective notifications that the message has been displayed by respective recipients.

\* \* \* \* \* 15